

Journal Homepage: - www.journalijar.com

INTERNATIONAL JOURNAL OF ADVANCED RESEARCH (IJAR)



Article DOI: 10.21474/IJAR01/2562 **DOI URL:** http://dx.doi.org/10.21474/IJAR01/2562

RESEARCH ARTICLE

ETHNOVETERINARY KNOWLEDGE OF FOLKLORE PEOPLE IN KAPPATHGUDDA REGION OF GADAGA DISTRICT, KARNATAKA, SOUTH INDIA.

Parashurama T. R¹.* and H. M. Shivakumar².

- 1. Department of P. G. studies in Botany, Vijayanagara Sri Krishnadevaraya University, Ballari.
- 2. Department of P. G. studies in Botany, Davanagere University, Tholahunse.

Manuscript Info

Manuscript History

Received: 27 October 2016 Final Accepted: 25 November 2016 Published: December 2016

Key words:-

Ethnoveterinary, Folklore, Gadaga, Karnataka

Abstract

An ethnoveterinary survey was carried out among the folklore people of Kappathgudda region of Gadaga district, Karnataka state, India in the year 2014. Ethno-botanical uses of 33 medicinal plants belonging to 23 families have been documented in Kappathgudda region, for their interesting therapeutic properties for various veterinary ailments. Of these major families are Fabaceae (4 species), Rutaceae (3 species), Celastraceae and Sapindaceae (2 species each) and, most were trees and leaves contributed mainly to the plant part used for medicine preparation. This report includes ailments, botanical name of the plant, local name, family of the plant, habitat, part used and details about its usage in the animal treatment.

Copy Right, IJAR, 2016,. All rights reserved.

Introduction:-

India is well known for significant geographical diversity, which has favored the formation of different habitats and vegetation types. India is enriched with 15 per cent (3000-3500) out of 20,000 medicinal plants all over the world. About 90 per cent of these are found growing wild in different climatic regions of the country (Chopra and Nayar, 1956). India is also home to many languages, cultures and beliefs, which have in turn contributed to high diversity of traditional knowledge. Large populations in India still rely on traditional herbal medicine (Dubey, 2004). In India, it is reported that traditional healers use 2500 plant species and 100 species of plants serve as regular sources of medicine (Pei, 2001). Ethno-botanical knowledge has been documented from various parts of the Indian subcontinent (Das and Tag, 2006; Prasad and Pandey, 1993; Udhyan *et al.*, 2005). India has got great traditional knowledge in the field of ethnoveterinary medicines and practices, but the process of modernization, this knowledge is vanishing very rapidly (Devendrakumar and Anbazhagan, 2012). Several medicinal herbs are flourishing in the state, which has been in constant use by inhabitants in serving to cure the ailments of human and livestock as ethnomedicine (Bharati *et al.*, 2009; Balakrishnan *et al.*, 2009). Plants have been used in traditional medicine for thousands of years and herbal medicines are much in demand throughout the world. The knowledge of medicinal plants has been accumulated in the course of many centuries based on different medicinal systems such as Ayurveda, Unani and Siddha.

In Karnataka, many tribal groups and rural districts have been studied to document the ethno-medicinal value of plants used by them (Harsh 2002, Parinitha 2005, Prakasha 2006). Studies have been carried out in the Chikmagalur, Chitradurga and Davangere (Shivanna 2008; Hiremath 2010; Ramachandra 2012; Shivakumar and Parashurama, 2015; Raju and Parashurama, 2015; Vinay *et al.*, 2015). Comprehensive detailed information on ethno-botanical

knowledge in Karnataka, that are lacking to certain areas (Bhandari *et al.*, 1995, Parinitha *et al.*, 2004, 2005) and particularly it is so in Kappathgudda of Gadaga district of Karnataka. Hence, an attempt has been made to collect and document the ethno-botanical knowledge of local herbal healers of different communities in the Kappathgudda region of Gadaga district. The main objective of this ethno botanical investigation is the identification and documentation of various plants, used for traditional veterinary uses among the folklore ethnic group from Kappathgudda region. The study also includes documentation of the part of the plant used, method of preparation and its dosage for medical purposes.

Materials and Methods:-

Kappathgudda region of Gadaga district located in central part of Karnataka state and lies between 75° 16" to 76° 03" E longitude and 14° 56" to 15° 53" N latitude. The Gadaga district is spread over an area of 4656 sq.km with a forest area of 326.14 sq.km. Vegetation – Hilly, deciduous, semi evergreen, scrubby types of forest supporting various species of flora and fauna. Rainfall - 500 to 650 mm; the minimum temperature recorded during winter is 18°C (during December) and highest is 42.5°C. In Kappathgudda region the folklore people are giving medicine from about 1000 years ago. There are more than 5 families which are following this method and one of the family member should dedicate their lives to spiritual persuits.

In present work, the data collected by these folklore families by discussing with them and roaming all around the hills of Kappathgudda region along with photography and collection of medicinal parts of plants. Before going to the field survey, a rapport was established with the well-known persons of the village. Experienced people and knowledgeabble elder folklore people of the study area were contacted for collecting the information on their knowledge of medicinal treatment against veternary ailments. Plants were photographed, collected and identified by using the Flora of Madras Presidency (Gamble *et al.*, 1935) and confirmed by eminent taxonomists and

Results and Discussion:-

Kappathgudda is a sacred groove, where so many folklore families are found all arond the hilly regions. In the present study, 33 medicinal plant species used for treatment of livestock ailments were collected. The presence of such a these medicinal plant species and associated ethno-medicinal knowledge in the district compared to number of species reported for other regions in Karnataka (Harsha, 2004; Bhandary *et al.*, 1995, 1996) indicates that the area has good diversity of medicinal plant species including a rich source of indigenous knowledge. Ethno-botanical survey for the treatment of veterinary ailments, about 33 plants species belonging to 25 families have been documented in the present study, given in Table 1.

Table. 1:- List of plants used by folklore people in Kappathgudda region for ethno-veterinary purposes.

Sl	Ailment	Botanical name/Local name/	Habitat and	Mode of usage
no.		Family	Parts used	
1	Bone fracture	Limonia acidissima L.	Tree	Bark is crushed finely, applied on
		Belada mara	Bark	fracture region, and tied with a clean
		(Rutaceae)		cloth with adjustable support.
		Zornia gibbosa Spanoghe	Herb	Leaves are mixed with Garlic, Pepper,
		Harada hachhaga	Leaves	sheep milk and crushed to make paste,
		(Fabaceae)		and then it was made into small pills,
				taken orally one pill once in a day, for 7
				days.
2	Foot and mouth	Semecarpus anacardium (L.f.)	Tree	Seeds are given orally, along with roti or
	disease	Guddegeru, Kerubeeja	Seeds	bread.
	(Precautionary)	(Anacardiaceae)		
		Ailanthus triphysa (dennst.)	Tree	One handful leaves of A. malabarica, C.
		Alston	Bark	sativum, V. negondo, A. indica is ground
		Maddi gida		to form a paste. This is mixed with
		(Simaroubaceae)		beetroot juice and given orally once a
				day for 5 days
3	Fever	Capparis moonii (Wight)	Climber	Leaf paste mixed with Pepper, Garlic, P.
		Totlugida	Leaves	beetle leaf given orally for 4days.
		(Capparaceae)		
4	Corneal opacity	Abrus precatorius (L.)	Climber	Root is crushed finely with Lemon

	and Eye	Gulagangi	Root	extract and applied to eyes.
	problems	(Fabaceae)		
		Maytenus emerginata (Willd.) Tandrasi. Tandarasi mara (Celastraceae)	Tree Leaves	Leaves and salt are chewed and drop into the eyes.
		Solanum indicum L. Kadu badane (Solanaceae)	Herb Fruit	Fruits extract is applied into the eyes.
5	Weakness	Cardiospermum halicacabum L. Bekkina toraduballi (Sapindaceae)	Climber Whole plant	Plant is crushed finely and mixed with Garlic, Pepper and <i>Piper beetle</i> given orally along with buttermilk, until cure.
		Pergularia daemia (Forsskal) Chiov. Kuntagyan balli (Asclepiadaceae)	Climber Leaves	Leaf paste is mixed with Garlic, Pepper, <i>Piper beetle</i> and given orally along with buttermilk, until cure.
		Maytenus rothiana (Walp.) Ankli mara (Celastraceae)	Tree Bark	Bark extract is mixed with Garlic, Pepper, <i>Piper beetle</i> and given orally along with buttermilk, until cure.
		Holoptelea intergrifolia Roxb.) Tapsi mara (Ulmaceae)	Tree Bark	Oil extracted from the bark and, is applied to nose and legs.
6	Intestinal worms	Andrographis paniculata (N.Burman) Nelabevu, (Acanthaceae)	Herb Leaves	Leaf paste is mixed with water and given orally once in a day for 2 days.
		Clerodendrum inerme (L.) Vishamadari (Verbenaceae)	Shrub Leaves	Leaf paste is mixed with water and given orally once in a day for 2 days.
7	Burnt wounds	Albizia amara (Roxb.) Boivin Tugli gida (Mimosaceae)	Tree Leaves	Leaves are burnt to make ash, and then mixed with coconut oil, applied on burnt region until cure.
8	Snake bite	Pongamia pinnata (L.) Pierre Honge mara, honge (Fabaceae)	Tree Leaves	Leaf paste is mixed with Pepper, Garlic, <i>Piper beetle</i> , crushed and given orally along with buttermilk immediately after snake bite.
9	Dog bite, Snake bite	Strichnous naxvomica L. Nanjina beru	Climber Root	Root is mixed with Garlic, Pepper, <i>Piper beetle</i> and crushed finely and add lemon extract then applied on bite region and also given orally.
10	Dysentery	Maytenus emerginata (Willd.) Tandrasi. Tandarasi mara (Celastraceae)	Tree leaf	Leaf paste is mixed with butter milk and given orally.
11	Wound with maggots	Tagetes erecta L. Chendu hoo gida (Asteraceae)	Shrub Leaf	Leaf paste is mixed with lime stone and applied on wounds.
12	Foot infection	Gardenia latifolia Aiton Bikke mara, adavi bikke (Rubiaceae)	Tree Leaf	Leaves are dried, mixed with Garlic, crushed to make paste, then applied on affected region.
13	Indigestion or stomach problems	Punica granatum L. Dalimbe (Punicaceae)	Tree Leaf	25g of Leaf paste is mixed with butter milk and given orally once in a day for one weak
14	Ectoparasites	Azardirachta indica (A.Juss.) Bevina mara (Meliaceae)	Tree Seed	Seed extract is applied all over the body.

15	Less grazing	Cannabis sativa L.	Herb	Leaves are mixed with tobacco and given
		Bhangi gida, ganja gida.	Leaves	orally along with bread or roti or fresh
16	Body pain	(Cannabinaceae) Leucas aspera (Willd.) Link	Herb	green grass. Leaves are ground with Pepper and made
10	войу раш	Tumbe gida	Leaf	into paste. Paste is applied over painful
		(Lamiaceae)	Leai	area, daily twice for 2-3 days.
17	Cuts	Sida acuta (Burm F.)	Shrub	Leaf paste is mixed with Neem oil and
17	Cuts	Bheemana kaddi	Leaf	applied on cut wounds
		(Malvaceae)	Loui	applied on eat woulds
18	Sore throat	Butea monosperma (Lam.)	Tree	Bark of <i>Butea monosperma</i> is crushed
		Muthugada mara, muthuga.	Bark	and the extract is given orally along with
		(Fabaceae)		fruits of
		Opuntia stricta (Haw.)		
		Dabbugalli	Shrub	
		(Cactaceae)	Fruit	Opuntia stricta and Clove powder for 7 days.
19	Poor secretion	Phoenix sylvestris (L.)	Tree	Copra of the bark is given orally
	of milk	Eechalu mara	Copra	
		(Aracaceae)		
		Olax scandens (Roxb.)	Shrub	Leaves are given orally.
		Nakkare, nakkaraki	Leaf	
		(Olacaceae)	CI: 1	
		Asperagus racemosus (Willd.) Shatavari	Climber Leaf and root	Equal quantity of leaves and roots
		(Liliaceae)	Lear and root	crushed in water and given to cattle orally, daily once for 3-4 weeks.
20	Vasoconstriction	Abrus precatorius (L.)	climber	Seeds are mixed with Jeera, Clove,
20	v asoconsurection	Gulagangi	Seed	Almond and Camphour and crushed,
		(Fabaceae)	Beed	given orally once in a day for a week.
21	Breeding	Dodonaea viscosa (L.) Jacq.	Shrub	Seed powder is given orally along with
	problems	Bandarike	Seed	water.
	•	(Sapindaceae)		
		Murraya koenigii (L.)	Tree	Leaves are given orally for 2-3 weeks.
		Gandhabevu, karibevu	Leaf	
		(Rutaceae)		
22	Wound in	Chloroxylon swietenia DC.	Tree	Bark is burnt to make ash, mixed with
	shoulder	Masivaala, mashuwala	Bark	butter and applied on affected area.
		(Rutaceae)		
23	Breast feeding	Cissus quadrangularis L.	Climber	Stem is crushed finely and applied to the
	problems.	Mangroli	Stem	breast.
		(Vitaceae)		

Some of the noteworthy reveals in Kappathgudda region of Gadaga district, not reported by earlier workers for such puposes are- Zornia gibbosa, Limonia acidissima for bone fracture, Semecarpus anacardium, Ailanthus triphysa for foot and mouth diseases, Abrus precatorius, Maytenus emerginata for corneal opacity, Phoenix sylvestris, Asperagus racemosus, Olax scandens for poor secreation of milk, Chloroxylon swietenia for wound in shoulder, Cissus quadrangularis for breast feeding problems, Dodonaea viscose for breeding problems, Abrus precatorius for eye related problems and vasoconstriction.

On analysis of families v/s number of species among the most represented families for the treatment of veterinary ailments in Kappathgudda region of Gadaga district among 33 plant species, 4 species were from Fabaceae, 3 from Rutaceae, 2 species each from Celastraceae and Sapindaceae. The family Fabaceae constituted the largest number or proportion in treating of veterinary ailments (Fig.1). Analysis of growth forms showed that in present work for the treatment of veterinary diseases and ailments among 33 medicinal plant species 47% were trees followed by 19% climbers, 19% shrubs and 15% herbs. The tree species constituted the largest number or proportion in treating of veterinary ailments (Fig.2). The most commonly used plant part to prepare the herbal remedies was leaf followed by

bark, seed, root, fruit, stem, whole plant. In many case, more than one part of the same plant species is used in the treatment of different ailments. The use of plant material can also depend on its availability. The leaves and bark are always available and most of the healers prefer these parts for preparing herbal formulation (Fig.3). The less prefer parts of the plants were flower because they have short time of availability.

The present study revealed that the traditional herbal healers of different communities in Kappathgudda region have very good knowledge of medicinal plants, which could be used for treating a variety of diseases and disorders of veterinary animals. Documenting of the traditional knowledge of treatment with herbal formulations by folk herbal healers will help in the utilization of the locally available alternative healthcare systems in the larger interest of the society. A large number of ethnoformulations used for different ailments in the study area are new and note-worthy.

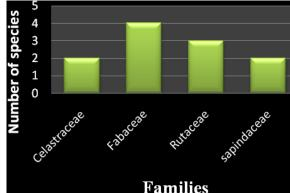


Fig.1:- Most represented families for the treatment of veterinary ailments in Kappathgudda

Fig.2:- Life forms of medicinal plants for treatment of veterinary ailments in Kappathgudda region.

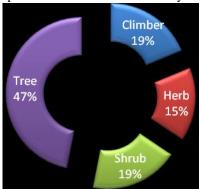
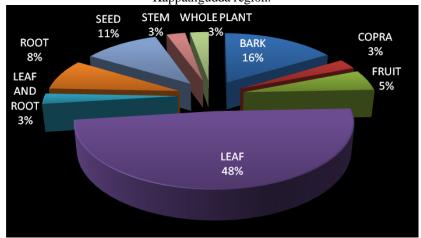


Fig. 3:- Medicinal plant parts used by traditional healers for remedy preparation for veterinary ailments in Kappathgudda region.



Acknowledgement:-

The authors sincerely acknowledge the kind support of Dr. Vasanthkumara K, Assistant Coordinator, Dept. of Botany, Davangere University, India for encouraging to this work. The authors express their sincere thanks to the local herbal practitioners. Authors are highly obliged with the help rendered by Panchavati Research Academy for Nature, Kalamanji, Karnataka and valuable suggestions.

References:-

- 1. Balakrishnan, V., Philip Robinson, J., Manickasamy, A. and Ravindran, K.C. 2009. Ethnoveterinary studies among farmers in Dindigul district, Tamil Nadu, India. *Global journal of pharmacology*, 3(1): 15-23.
- 2. Bhandary, M.J., Chandrashekar, K.R. and Kaveriappa, K.M. 1995. Medical ethnobotany of the Siddis of Uttara Kannada district, Karnataka, India. *Journal of Ethnopharmacology*, 47: 149-158.
- 3. Bharati K, Avinash B and Sharma, B.L. 2009. Studies on ethnoveterinary uses of plant resource of Sikkim. *The Indian Forester*, 135(5): 691-696.
- 4. Chopra L.C and Nayar M.C. Glossary of Indian Medicinal Plants: Council of Scientific and Industrial Research, New Delhi; 1956.
- 5. Das, A. and Tag, H. 2006. Ethnomedical studies of Khamti tribe of Arunachal Pradesh. *Indian Journal of traditional Knowledge*, 5(3): 317-322.
- 6. Devendrakumar D, Anbazhagan M. 2012. Ethnoveterinary medicinal plans used in Perambalur district, Tamil Nadu. Research in plant biology. 2: 24-30.
- 7. Dubey, N.K., Kumar, R. and Tripati, P. 2004. Global promotion of herbal medicine: India's opportunity, *Current Science*, 86 (1):37-41.
- 8. Gamble, J.S. 1995. Flora of the presidency of Madras. Pages 2017, 3 Volumes, Mahendra Pal Singh Publications, Dehra Dun.
- Harsh V.H, Hebbar S.S, Hedge G.R and Shripati V. 2002. Ethnomedical knowledge of plants used by Kunabi tribe, Karnataka, India. Fitoterapia, 73: 281-287.
- 10. Harsha, V.H., Shripathi, V. and Hegde, G.R. 2005. Ethnoveterinary practices in Uttar Kannada District of Karnataka. *Indian Journal of Traditional Knowledge*, 4: 235-258.
- 11. Hiremath V.T, Vijaykumar M.M.J and Taranath T.C. 2010. Survey on Ethno medicinal Plants of Jogimatti Forest Chitradurga District, Karnataka, India. Environ. We Int. J. Sci. Tech. 5: 223-233.
- 12. Parinitha M, Srinivasa B.S and Shivanna M.B. 2005. Medicinal plant wealth of local communities in some villages in Shimoga district of Karnataka, India. *J ethnopharmacol.* 98: 307-312.
- 13. Parinitha, M., Harish, G.U., Vivek, N.C., Mahesh, T. and Shivanna, M.B. 2004. Ethno-botanical wealth of Bhadra Wildlife Sanctury in Karnataka. *Indian journal of Traditional knowledge*, 3: 37-50.
- 14. Parinitha, M., Shrinivasa, B.S. and Shivanna, M.B. 2005. Medicinal plant wealth of local communities in some villages in Shimoga district of Karnataka, *Indian Journal of Ethnopharmacology*, 98: 307-312
- 15. Pei. 2001. Ethnobotanical approaches of traditional medicine studies on some experiences from Asia. *Pharmacology and Biology*, 39:74-79.
- 16. Prakasha H.M and Krishnappa M. 2006. People's knowledge on medicinal plants in Sringeri taluk, Karnataka. Indian J of Traditional Knowledge, 5(3): 353-357.
- 17. Prasad R. and Pandey, R.K. 1993. Ethno-medico-botanical studies on indigenous medicinal plants of Lumni and Achanakmar forests of Bilaspur district of Madhya Pradesh. *Journal of Tropical Forestry*, 9(1): 27-40
- 18. Raju Kanti and Parashurama T.R. 2014. Ethno-Botanical Knowledge Health care in Hangal Taluk of Haveri district, Karnataka. *International Journal of Innovative Pharmaceutical Sciences and Research*. 2(10):2344-235.
- 19. Ramachandra Naik, M., Vaishnavi V, Preethi K, and Krishnamurthy, Y.L. 2012. Ethnoveterniary uses of Medicinal Plants among the Lambani Community in Chitradurga District, Karnataka, India. *Asian Pacific Journal of Tropical Biomedicine.*, S470-S476.
- 20. Shivakumar, H. M. and T. R. Parashurama. 2014. Phyto-Ethno-Medicinal Knowledge of Folklore People in Kappathgudda Region of Gadaga District, Karnataka, South India, *International Journal of Science and Research* (*IJSR*), 3(11):3080-3091.
- 21. Shivanna MB, Mangala KR and Parinitha Mahishi. 2008. Ethno-medicinal knowledge of Lambani community in Chikmagalur district of Karnataka, India, J. Medicinal Aromatic Plant Sci. 30: 105-108.
- 22. Udhyan, P.S., Sateesh George, Thushar, K.V. and Indira Balachandran. 2005. Ethnomedicine of the Chellipale community of Namakkal district, Tamil Nadu. *Indian Journal of Traditional Knowledge*, 4(4): 437-442.
- 23. Vinay M B., Vasanthakumar K and Parashurama T. R. 2015. Ethno-Medico-Botanical Knowledge of Rural Folk in Anagodu Forest of Davangere District, South India. *International Journal of Science and Research (IJSR)*, 4(4):2589-2594.