Manuscript History

Received: 29 November 2016

Published: January 2017

Key words:-

evaluation

Final Accepted: 27 December 2016

Low cost supplementary ingredients, Chappati, Malnutrition, Sensory



RESEARCH ARTICLE

DEVELOPMENT OF CHAPPATI, A LOW COSTTRADITIONAL INDIAN FOOD, USING COMMON INGREDIENTS IN DIFFERENT COMPOSITION -A COMPARATIVE STUDY.

Antara Roy and Sarmistha Chakrabarti. Viharilal College of Home Science, Kolkata, India.

| ••••• | | ••••• |
|-----------------|----------|-------|
| Manuscript Info | Abstract | |

..... Background: Chappati, a low cost supplementary traditional food in India, is often used as a supplementary food. However, its nutritional quality depends on the composition of ingredients. Therefore, astudy to be conducted to develop a low cost nutritionally rich and acceptable chappati, for use of the common people.

Objective: To develop chappati with same ingredients of different composition in order to make the most nutritionally rich chappati at low cost and acceptable for consumption.

Design: An experimental study (a comparative nutritional analysis). Setting: Laboratory based on Viharilal College of Home Science.

Subjects & Methods: Chappati was prepared by mixing low cost ingredients such as- Bajra (pearl millet) Flour, Soya bean Flour, Sesame seeds, Groundnut Flour, Rice Flour in three different proportions and marked as 1, 2, and 3. Nutrient contents (carbohydrate, protein, fat and iron) of these products and the raw samples were analyzed. Sensory evaluations of the products are carried out for determining the acceptability. Protein quality of these products was evaluated.

Results: Nutritional analysis indicated that all the products were rich in carbohydrate and protein. But comparison showed that product-3 was rich in protein and iron. Protein quality of product-3 found to be highest.

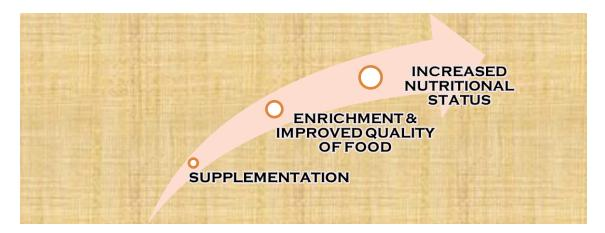
Conclusion: Product Sample-3(proportion-3) was found to be nutritionally richest in terms of the nutrients analyzed. It may be used to provide adequate nutrients and can be used as a protein supplement.

Copy Right, IJAR, 2016,. All rights reserved.

.

Introduction:-

The word "Supplementation" is derived from the word "Supplement" which means something or any nutrient is added to the food to improve the quality of food and the process of making up for a deficiency, especially any nutrient deficiency [1].



The food which are low in cost and rich in nutrients in adequate amounts as compared to the high cost nutrient rich food. Impact of low cost food supplementation on the child growth, merits careful evaluation, in the view of reliance of many States and non-governmental organizations on this intervention to improve child health in Low & Middle Income Countries(LMIC)[2].

Bajra, Soyabean, Sesame seed, Groundnut, Rice – All the low cost ingredients are rich in adequate amount of carbohydrate, protein, fat, vitamins & minerals(specially iron)[3].

Previous study reported that, two type of ready to eat supplementary food formulations were developed by roller drying based on wheat, soy protein concentrate, whey protein concentrate, and green gram flour and was fortified with vitamins and minerals to meet the one third of the recommended daily allowance (RDA). However, the formulations were nutritionally better than only cereal based supplementary food formulations available commercially. The product could be served in the form of porridge with water/milk or in the form of small *chappati*[4].

Another study reported that, onfortified spreads peanut can be used as supplementary foods instead; these are energy-dense, lipid-based pastes with added powdered micronutrients [5].

Objectives:-

- **4** To compare the nutritive value among the three proportions taken as sample.
- **4** To compare the nutritive value of raw & cooked product of the sample ingredients of three proportions.
- 4 To evaluate the acceptability rate of three products made by three proportions among the community.
- **u** To evaluate the quality of protein among three proportions.
- To develop *chappati* with same ingredients of different composition in order to make the most nutritionally rich *chappati* at low cost and acceptable for consumption.

Materials & Methods:-

At first, all the raw materials were grounded into powdered form. These were mixed in three different proportions are as follows-

| INGREDIENTS | PROPORTION-1 | PROPORTION-2 | PROPORTION-3 |
|-------------|--------------|--------------|--------------|
| Bajra | 20 gram | 30 gram | 10 gram |
| Soya bean | 20 gram | 30 gram | 30 gram |
| Sesame | 20 gram | 20 gram | 40 gram |
| Groundnut | 20 gram | 10 gram | 10 gram |
| Rice | 20 gram | 10 gram | 10 gram |

Then *chappatis* were prepared from these three proportions according to conventional method.

Carbohydrate Estimation Method:-

Anthrone Method-100 mg sample was weighed into a boiling tube. It washydrolyzed by keeping it on boiling water bath for three hours with 5 ml of 2.5 N HCL and cooled to room temperature. After that it was neutralized with sodium carbonate until the effervescence ceased. The volume was made up to 200 ml with distilled water and

centrifuged at 3000R.P.M for 15 minutes. Then supernatant was collected and 1 ml aliquot was taken for analysis. Then 4 ml of anthrone reagent was added andheated for eight minutes in a boiling water bath, cooled rapidly and green colour appeared. The reading was taken at 630nm in spectrophotometer (Parkin Elmer lambda 25) [6].

Protein Estimation Method:-

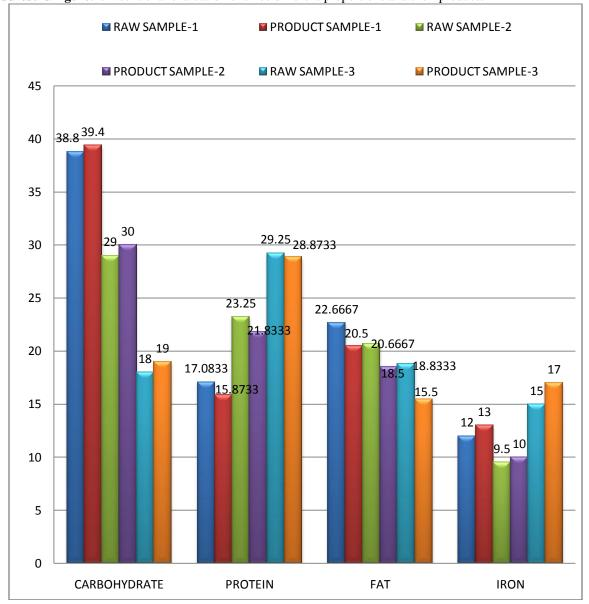
Lowry Method- 0.4 gm (400 mg) sample was taken in 20 ml buffer solution(Measured the pH at 7.6). Then it was homogenized & kept overnight for extracting protein. Then cold centrifuged for 20 minutes at 5000 R.P.M (Rate per Minute). Then 1ml supernatant was collected. After that 5ml of Lowry reagent was added & allowed to stand for 10minutes. Then0.5ml Folin's reagent was added & kept it for 30 minutes. The reading was taken at 630nm in spectrophotometer (Parkin Elmer lambda 25) [7]. And protein quality also measured by using NDP calorie%.

Fat Estimation Method:-

Soxhlet Extractor Method- At first, 5 gm dried sample was taken. Covered it tightly by the filter paper & wrapped by string. 100ml petroleum ether was taken in a round bottom flask. The sample was placed in the extractor of the soxhlet apparatus and it wasrun for at least 16 hours. After complete extraction of fat from the sample, the solvent was poured into a weighed Petridish and the ether was evaporated. Then the final weight of fat containing Petridis was taken. Thus the amount of fat was estimated [8].

Iron Estimation Method:-

At first 500mg sample was taken in a 25ml volumetric flask. Then 10ml nitric acid was added& kept for overnight. Then it was heated for 6 hours. Then 2ml per-chloric acid was added & again heated for until the sample became transparent liquid. Then the volume make up with the double distilled water and filtered. Then reading was taken by atomic absorption spectrophotometer [9].



Results:-dFigure.1:-Nutritional evaluation of three different proportions and their products

According to figure, in 100g sample, carbohydrate content of raw sample-1,2,3 were 38.8%,29%,18%.Carbohydrate content of product sample-1,2,3 were 39.4%,30%,19%.Protein content of raw sample-1,2,3 were 17.08%,23.25%,29.25%.Protein content of product sample-1,2,3 were 15.87%,21.83%,28.87%.Fat content of raw sample-1,2,3 were 22.66%,20.66%,18.83%.Fat content of product sample-1,2,3 were 20.5%,18.5%,15.5%.Iron content of raw sample-1,2,3 were 12%,9.5%15%.Iron content of product sample-1,2,3 were 13%,10%,17%.

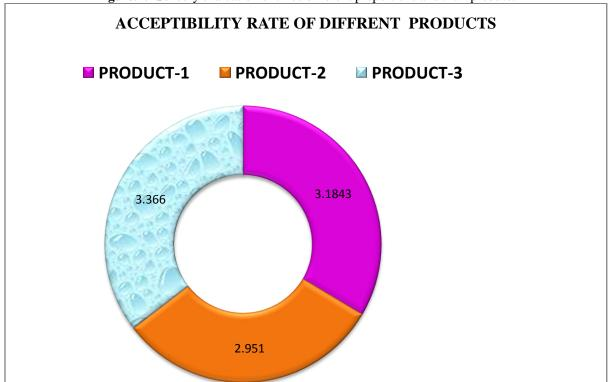


Figure.2:- Sensory evaluation of three different proportions and their products

According to figure, acceptability rate of product-1,2,3 were 3.18%,2.95%,3.36%.

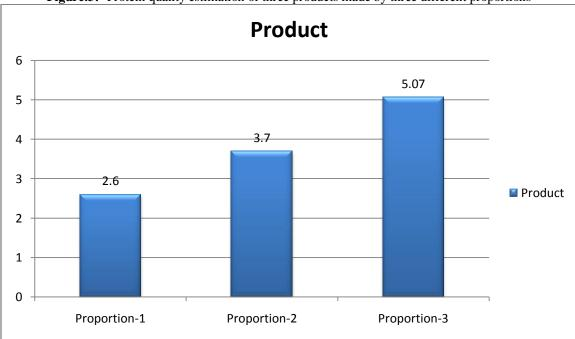


Figure.3:- Protein quality estimation of three products made by three different proportions

According to figure, protein quality of product-1,2,3 were 2.6%, 3.7%, 5.07%.

Discussion:-

Fig-1 shows that the carbohydrate content of three mixes were slightly increased after cooking.Protein content of three mixes were decreased after cooking. Fat content of all the mixes were decreased after cooking, but among them fat content of **raw sample-3** is highly decreased.Iron content of all the mixed are increased after cooking.

Fig -2 shows that acceptability rate of product sample-3 is highest among the three different mixed.

Fig -3 shows that protein quality of product-3 was highest among three products.

Studies have shown that, for adults, diets with an NDP Cal% of 5% would be adequate to maintain health. According to this study while the quantity of all the three products were comparable, product-3 was most suitable for adults in terms of protein quality.

Conclusion:-

The studywas based on nutritional evaluation of the low cost food (*chappati*)that can be used as supplementary food.

Among all the three products developed, protein and iron contents were found to be highest in one of the products. Moreover, quality of the protein in this product also was found to be highest.

Therefore, this particular product (chapppati) is most suitable as a supplementary food among the three products developed.

Aknowledgement:-

I sincerely acknowledge the Dep't of Home Science, Calcutta University for permitting me to do the experiment

Financial Support: None.

Conflict of Interest: None declared.

Reference:-

- 1. B. Srilaksmi (2010). *Title of work: Food science*. Location: New Age International (p) Ltd., New Delhi-110002
- 2. Manning, Katie, Ruth Pelling, Tom Higham, Jean-Luc Schwenniger and Dorian Q Fuller.4500-year-old domesticated pearl millet (Pennisetumglaucum) from the Tilemsi Valley, Mali: new insights into an alternative cereal domestication pathway. Journal of Archaeological Science .2010; 38 (2): 312-322
- 3. B. Srilaksmi (2010). Title of work: Food science. Location: New Age International (p) Ltd., New Delhi-110002
- 4. Haas, J. D., &Brownlie, T. Iron deficiency and reduced work capacity: a critical review of the research to determine a causal relationship. *The Journal of nutrition*.2001;131(2), 676S-690S.
- 5. Hinton, P. S., Giordano, C., Brownlie, T., & Haas, J. D. Iron supplementation improves endurance after training in iron-depleted, nonanemic women. *Journal of Applied Physiology*.2000;88(3), 1103-1111.
- Strom, B. L.; Schinnar, R; Ziegler, EE; Barnhart, KT; Sammel, MD; MacOnes, GA; Stallings, VA; Drulis, JM; et al. Anthrone method. JAMA: the Journal of the American Medical Association (American Medical Association).2001;286 (7): 807–814.
- 7. Tarnopolsky, M. Lowry method: a critical experiment. Journal of biochemical method. 1998;8(4), 286-297.
- 8. Sohani, Mehdi. Soxhlet extractor for fat .2013; (2): 239–247. Retrieved February 2, 2014.
- 9. Oplinger, T.M.; Oelke, E.A.; Kelling, K.A.; Doll, J.D. iron estimation method, New Center, Purdue University.1991. Retrieved 26 September 2015.